Brief Articles

Piperidine Analogues of 1-[2-[Bis(4-fluorophenyl)methoxy]ethyl]-4-(3-phenylpropyl)piperazine (GBR 12909): High Affinity Ligands for the Dopamine Transporter

Thomas Prisinzano,[†] Elisabeth Greiner,[†] Edward M. Johnson II,[†] Christina M. Dersch,[‡] Jamila Marcus,[‡] John S. Partilla,[‡] Richard B. Rothman,[‡] Arthur E. Jacobson,[†] and Kenner C. Rice^{*,†}

Laboratory of Medicinal Chemistry, NIDDK, National Institutes of Health, Bethesda, Maryland 20892, and Clinical Psychopharmacology Section, Intramural Research Program, NIDA, NIH, Baltimore, Maryland 21224

Received June 21, 2002

A series of 4-[2-[bis(4-fluorophenyl)methoxy]ethylpiperidines were examined for their ability to bind to the dopamine transporter (DAT), the norepinephrine transporter, and the serotonin transporter (SERT). In particular, the role of the *N*-substituent on affinity and selectivity for the DAT was probed. 4-[2-[Bis(4-fluorophenyl)methoxy]ethyl-1-(2-naphthylmethyl)piperidine was found to possess subnanomolar affinity ($K_i = 0.7$ nM) and good selectivity for the DAT (SERT/DAT = 323).

Introduction

Cocaine is a widely abused drug, and its abuse has had great effects on public health, through the spread of human immunodeficiency virus (HIV), hepatitis, and tuberculosis.¹⁻⁹ Unfortunately, there are no U.S. Food and Drug Administration (FDA)-approved therapeutic agents available for the treatment of cocaine abuse or for the prevention of relapse.¹⁰ Among the various agents tested clinically, the best results appear to have been achieved with dextroamphetamine,¹¹ supporting the hypothesis that agonist substitution therapy is a reasonable approach to developing pharmacotherapies for cocaine dependence.

On a molecular level, cocaine inhibits the reuptake of dopamine (DA), serotonin (5-HT), and norepinephrine (NE). Evidence suggests, however, that its binding to the dopamine transporter (DAT) and subsequent inhibition of DA reuptake may be responsible for its reinforcing properties and a good target for the design of an agonist substitution type medication for cocaine abuse.^{12–16}

Our approach to developing this type of potential therapeutic for cocaine abuse is to find a competitive inhibitor of the DAT that dissociates very slowly.¹⁷ 1-[2-[Bis(4-fluorophenyl)methoxy]ethyl]-4-(3-phenylpropyl)-piperazine (GBR 12909) (**1**, Figure 1) was among the first agents to be characterized as a high-affinity and selective inhibitor of DA reuptake.^{18,19} Studies with rhesus monkeys have shown that in cocaine and food self-administration studies, **1** decreases cocaine-maintained responding.^{20,21} Given the promising properties of **1** and its analogues, these compounds have been identified as novel agents for the potential pharmacotherapy of cocaine abuse in humans.

[†] National Institutes of Health.

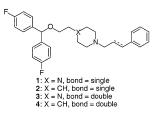


Figure 1. Structure of 1-{2-[bis-(4-fluoro-phenyl)methoxy]-ethyl}-4-(3-phenylpropyl)piperazine analogues.

The binding of these agents at the transporter for norepinephrine (NET) is a possible source of sympathomimetic side effects. In our continuing efforts to develop new agents that might reduce cocaine self-administration, we are attempting to find more selective and highaffinity DAT inhibitors.^{20–26} Our efforts were focused on analogues, where a piperidine ring was substituted for the piperazine ring in **1**. Several piperidine analogues have been prepared.²⁷ Compound **2** was reported to have good affinity for the DAT but was not very selective.²⁷ Previous reports have shown that modification of this compound may lead to analogues with enhanced selectivity for the DAT over the serotonin transporter (SERT).^{28,29}

Chemistry

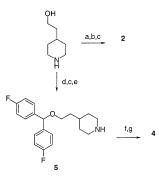
The *N*-substituted piperidines were synthesized from the commercially available 4-piperidineethanol (Scheme 1). The reaction of 4-piperidineethanol with hydrocinnamoyl chloride, followed by reduction of the corresponding amide with LAH, and ether formation using 4,4'-difluorobenzhydrol in toluene under azeotropic distillation conditions gave **2** in good yield.²⁷ Alternately, a three step sequence of *N*-protection, ether formation, and *N*-deprotection afforded **5**.^{27,30} The coupling of piperidine **5** with *trans*-cinnamic acid using 1-[3-(dimethylamino)propyl]-3-ethylcarbodiimide hydrochloride (EDCI), followed by reduction of the corresponding amide with AlH₃, afforded alkene **4**.^{31,32}

10.1021/jm020264r This article not subject to U.S. Copyright. Published 2002 by the American Chemical Society Published on Web 08/17/2002

^{*} To whom correspondence should be addressed. Tel: 301-496-1856. Fax: 301-402-0589. E-mail: kr21f@nih.gov.

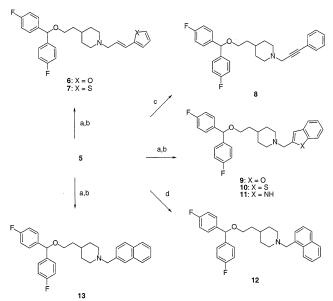
[‡] Addiction Research Center.

Scheme 1^a



^{*a*} Reagents: (a) Hydrocinnamoyl chloride, NEt₃, CH₂Cl₂. (b) LAH, THF. (c) 4,4-Difluorobenzhydrol, *p*-TsOH·H₂O, toluene. (d) Benzoyl chloride, NEt₃, CH₂Cl₂. (e) NaOH, EtOH. (f) *trans*-Cinnamic acid, EDCI, CH₂Cl₂. (g) LAH, H₂SO₄, THF.

Scheme 2^a



^{*a*} Reagents: (a) Appropriate acid, EDCI, CH_2Cl_2 . (b) LAH, H_2SO_4 , THF. (c) Phenylacetylene, $(CH_2O)_n$, $CuSO_4$, THF. (d) 1-Chloromethylnaphthalene, K_2CO_3 , DMF.

Targets **6**, **7**, **9**–**11**, and **13** were prepared from **5** using a procedure similar to the preparation of **4** (Scheme 2). The coupling of **5** with the appropriate acid using EDCI followed by reduction of the corresponding amide with AlH₃ gave **6**, **7**, **9**–**11**, and **13**.^{33,34} A modified Mannich reaction using **5**, phenylacetylene, and paraformaldehyde gave **8**. The treatment of **5** with 1-chloromethylnaphthalene under basic conditions afforded **12**.

Results and Discussion

We resynthesized **2** to compare (Table 1) its binding affinities with those of our new analogues. It was hoped that the introduction of different functional groups into the *N*-alkyl group of **2** would give us a compound with high affinity and better selectivity than **1**. These analogues might represent a second generation cocaine abuse treatment agent.

We found that the affinity of **2** in our binding assay (Table 1) was higher than previously reported.²⁷ It had higher affinity ($K_i = 1.1$ nM) for the DAT and greater selectivity over the SERT (68-fold) than **1**. This might be due to the use of [¹²⁵I]RTI-55 to label a site on the DAT rather than the formerly used²⁷ [³H]WIN 35,428.

Brief Articles

Table 1. Binding Affinities at the DAT and SERT Labeled with $[^{125}I]RTI\text{-}55$ of 2, 4, and 6–13 ($\mathit{K_i}\pm$ SD, nM)

• •			
compds ^a	DAT ^b	SERT ^b	SERT/DAT
1	3.7 ± 0.4	126 ± 27	34
2	1.1 ± 0.1	68 ± 8	65
4	0.45 ± 0.03	47 ± 2	104
6	0.99 ± 0.07	41 ± 6	41
7	1.3 ± 0.1	45 ± 5	35
8	5.3 ± 0.4	164 ± 26	31
9	1.01 ± 0.18	85 ± 10	84
10	1.61 ± 0.15	246 ± 33	153
11	0.73 ± 0.07	88 ± 10	121
12	16 ± 1	370 ± 27	23
13	$\textbf{0.71} \pm \textbf{0.06}$	229 ± 21	323

^{*a*} Prepared and tested as oxalate salt. ^{*b*} Values determined as in ref 23 using [¹²⁵I]RTI-55 as radioligand for the DAT and SERT.

On the basis of this observation and our previous discovery that 1-{2-[bis-(4-fluorophenyl)methoxy]ethyl}-4-(3-phenylallyl)piperazine (GBR 13069, 3) also had higher affinity for the DAT than 1,23 we thought it might be of great interest to prepare 4. Although it was prepared previously, we thought it possible that 4 might have greater affinity for the DAT in our assay. We found that **4** had higher affinity for the DAT ($K_i = 0.45$ nM) than **2** ($K_i = 1.1$ nM). This result, however, was also in contrast to previous findings where the affinity of 4 was reported to be 41.4 nM.³² In an attempt to better understand these results, we evaluated several additional analogues with N-substituents that had been previously investigated in the piperazine series.²² In particular, we chose to examine N-substituents in the piperidine series that displayed high affinity ($K_i \leq 10$ nM) in the piperazine series, such as a 3-furan-2-ylallyl and a 3-thiophen-2-ylallyl substituent, as well as several others.²² It was hoped that these specific alterations might provide an explanation for the mode of binding of the two series relative to one another.

The binding results showed that the replacement of the phenyl ring in **4** with a 2-furyl, **6**, or 2-thienyl, **7**, group resulted in a decrease in affinity for the DAT as compared to **4**. These compounds were similar to **4** in their affinity for the SERT.

The role of the trans-alkene in **4** was then tested. The introduction of an alkyne, i.e., **8**, decreased affinity for the DAT (10-fold) as compared to **4**. This seemed to indicate that a trans-alkene was favored over a linear conformation, i.e., **8**. Furthermore, the trans-alkene in **4** was then incorporated into several heterocycles, **9**–**11**. These modifications decreased affinity for the DAT and the SERT as compared to **4**. We noted that the introduction of an indole moiety, **11**, was optimal for affinity ($K_i = 0.73$ nM) among the heterocycles, **9**–**11**. However, the benzothiophene analogue, **10**, had the best selectivity over the SERT (153-fold).

In an attempt to further investigate the binding region of the *N*-substituent, we synthesized two naphthalene isomers. 1-Naphthylmethyl analogue **12** had the least affinity for the DAT ($K_i = 16$ nM) and the SERT ($K_i = 370$ nM) of this series of ligands. Remarkably, 2-naphthylmethyl analogue, **13**, was found to have subnanomolar affinity ($K_i = 0.71$ nM) for the DAT and the best selectivity over the SERT (323-fold) of the compounds examined.

The functional binding assays (Table 2) were carried out for two of the most interesting ligands, **10** and **13**.

Table 2. Reuptake Inhibition Studies of 1, 10, and 13 (IC_{50} \pm SD, nM)

compds ^a	$\mathbf{D}\mathbf{A}^{b}$	$5-HT^b$	NE ^b	5-HT/DA	NE/DA
1	4.3 ± 0.3	73 ± 2	79 ± 5	17	18
10	11.9 ± 1.0	1037 ± 92	260 ± 21	87	22
13	7.2 ± 0.4	277 ± 15	93 ± 8	38	13

 a Prepared and tested as oxalate salt. b Values determined as in ref 23b.

These compounds were chosen because they had the best selectivity over the SERT in this series. The uptake assay showed that both **10** and **13** had slightly lower potency than **1** in inhibiting DA uptake. However, both had increased selectivity over inhibiting 5-HT uptake as compared to **1**, and **10** showed the desired increase in selectivity over NE.

In comparison with the piperazine series, the piperidine analogues generally had higher affinity for both the DAT and the SERT.²² In agreement with the piperazine series,²² 2-furyl analogue **6** ($K_i = 0.99$ nM) had slightly higher affinity for the DAT than the 2-thienyl analogue 7 ($K_i = 1.3$ nM). Compounds 9 and **10** had higher affinity and better selectivity than the corresponding piperazine analogues. Compound 11 was nearly identical to its piperazine counterpart. The only difference was a slightly higher affinity for the SERT that was responsible for a lower selectivity. Compounds 12 and 13 showed very different results. In the piperazine series, the 2-naphthylmethyl derivative had lower affinity for the DAT than the 1-naphthylmethyl derivative. It was thought that if the piperidine series was binding in an identical manner to the piperazine series, then compound 12 would have higher affinity than 13 for the DAT. Interestingly, 13 had subnanomolar affinity for the DAT and the best selectivity over the SERT in this series of ligands. Apparently, an extended conformation is preferred in the piperidine series. It also appears that previous piperazine structure-activity relationships (SAR) may not be applicable to the piperidine series, suggesting that these two series are not binding in an identical manner at the DAT.

Conclusions

A series of 4-[2-[bis(4-fluorophenyl)methoxy]ethylpiperidines were synthesized and evaluated. Several ligands were identified with subnanomolar affinity to DAT. The 2-naphthyl derivative (**13**) was more than 300-fold selective for DAT over the SERT, and in reuptake inhibition studies, the benzothiophene compound **10** was found to have somewhat better selectivity for DAT over the NET than **1**. This study indicates that previous SAR seen in the GBR-12909 piperazine series do not hold for the corresponding piperidine series. Further exploration of this is currently underway.

Experimental Section

Unless otherwise indicated, all reagents were purchased from commercial suppliers and were used without further purification. The instrumentation used has been previously noted. $^{26}\,$

4-{2-[Bis-(4-fluorophenyl)methoxy]ethyl}piperidine Oxalate (5). A solution of benzoyl chloride (16.3 g, 116.1 mmol) in dry CH₂Cl₂ (200 mL) was added in a dropwise manner to a solution of 4-piperidineethanol (15.0 g, 116.1 mmol) and triethylamine (11.7 g, 116.1 mmol) in dry CH₂Cl₂ (400 mL) at 0 °C. The mixture was stirred at room temperature overnight, washed successively with H₂O (3 \times 100 mL), 2 N HCl (3 \times 100 mL), and saturated NaCl (2 \times 200 mL), and dried (Na₂-SO₄). Removal of the solvent under reduced pressure afforded a crude oil that was used without further purification. A mixture of crude oil, p-toluenesulfonic acid monohydrate (13.8 g, 72.6 mmol), and 4,4-difluorobenzhydrol (26.8 g, 121.9 mmol) in dry toluene (800 mL) was heated at reflux under azeotropic distillation conditions overnight. The solvent was removed under reduced pressure, and EtOAc (600 mL) was added. The EtOAc portion was washed with H₂O (3 \times 100 mL) and saturated NaCl (2 \times 100 mL) and dried (Na₂SO₄). Removal of the solvent under reduced pressure afforded a crude oil that solidified upon addition of hexane. A solution of the crude solid, NaOH (21.2 g, 529 mmol), H₂O (50 mL), and absolute EtOH (500 mL) was heated at reflux for 36 h. The solvent was removed under reduced pressure, and H₂O (300 mL) was added to the residue. The mixture was extracted with CH_2Cl_2 (3 imes100 mL). The combined CH_2Cl_2 portion was washed with saturated NaCl (2×100 mL) and dried (Na₂SO₄). Removal of the solvent under reduced pressure afforded a crude oil that was dissolved in dry acetone. Oxalic acid (1.1 equiv) was added, and precipitate was collected and dried to afford 36.1 g (74%) of **5** as a white solid; mp 146–148 °C. ¹H NMR (DMSO- d_6): δ 7.1-7.4 (m, 8H, aromatic); 5.5 (s, 1H, CH-O); 3.9 (bs, NH); 3.1-3.4 (m, 4H); 2.5-2.9 (m, 5H); 1.1-2.0 (m, 5H).

4-{2-[Bis-(4-fluorophenyl)methoxy]ethyl}-1-(3-phenylallyl)piperidine Oxalate (4). A solution of the free base of 5 (1.5 g, 4.5 mmol), trans-cinnamic acid (0.7 g, 4.5 mmol), and EDCI (0.9 g, 5.0 mmol) in dry CH₂Cl₂ (25 mL) was stirred at room temperature overnight. The solvent was removed under reduced pressure, and the ethyl acetate (125 mL) was added to the residue. The ethyl acetate solution was washed successively with 1 N HCl (2×50 mL), 10% K₂CO₃ (2×50 mL), and saturated NaCl (50 mL) and dried (Na₂SO₄). The solvent was removed under reduced pressure to afford 2.0 g (96%) of the corresponding amide as an oil that was used without further characterization. A 100% amount of H_2SO_4 (d = 1.84) (1.1 g, 11.0 mmol) was added cautiously to a suspension of LAH (0.8 g, 22 mmol) in dry tetrahydrofuran (THF, 100 mmol) at 0 °C. After the addition was complete, the mixture was stirred at room temperature for 1 h. A solution of the crude amide in dry THF (50 mL) was added in a dropwise manner. The resulting mixture was stirred for 2 h, and 10% NaOH (150 mL) was added cautiously. The layers separated, and the aqueous layer was extracted with ethyl acetate (2 \times 100 mL). The combined organic portion was washed with H₂O (100 mL) and saturated NaCl (2 \times 100 mL) and dried (Na₂SO₄). Removal of the solvent under reduced pressure afforded a crude oil that was dissolved in dry acetone. Oxalic acid (1.1 equiv) was added, and the solvent was removed under reduced pressure. Anhydrous Et₂O was added, and the precipitate was collected and dried to afford 1.6 g (67%) of 4 as a white solid; mp 158-160 °C (literature² 162.7–163.5 °C). Anal. (C₂₉H₃₁F₂NO·C₂H₂O₄· 0.5H₂O): C, H, N.

4-{2-[Bis-(4-fluorophenyl)methoxy]ethyl}-1-(3-phenylprop-2-ynyl)piperidine Oxalate (8). A mixture of the free base of 5 (1.5 g, 4.7 mmol), phenylacetylene (0.7 g, 7.1 mmol), CuSO₄ (0.8 g, 4.7 mmol), and paraformaldehyde (0.4 g, 14.1 mmol) in dry THF (45 mL) was heated at reflux for 2 h. Et₂O (100 mL) was added, and the mixture was filtered through a pad of Celite. The filtrate was evaporated to dryness under reduced pressure, and the residue was dissolved in CH₂Cl₂ (100 mL). The CH_2Cl_2 portion was washed with H_2O (5 \times 50 mL) and saturated NaCl (2 \times 50 mL) and dried (Na₂SO₄). The solvent was removed under reduced pressure affording a crude oil that was dissolved in anhydrous Et₂O. Oxalic acid (1.1 equiv) was added, and the precipitate was collected, washed with cold absolute EtOH (20 mL), and dried to afford 2.0 g (80%) of 8 as a white solid; mp 134-136 °C. ¹H NMR (DMSO d_6): δ 7.1–7.6 (m, 13H, aromatic); 5.5 (s, 1H, CH–O); 4.0 (s, 2H, NCH₂); 3.1-3.4 (m, 4H); 2.5-2.9 (m, 5H); 1.0-2.0 (m, 5H). Anal. $(C_{29}H_{29}F_2NO \cdot C_2H_2O_4)$: C, H, N.

4-{2-[Bis-(4-fluorophenyl)methoxy]ethyl}-1-naphthalen-1-ylmethylpiperidine Oxalate (12). A suspension of 5 (1.0 g, 2.4 mmol), K₂CO₃ (1.0 g, 7.2 mmol), a catalytic amount of NaI, and 1-chloromethylnaphthalene (0.5 g, 2.6 mmol) in dimethylformamide (DMF, 30 mL) was stirred at 100 °C overnight. The mixture was poured into H₂O (200 mL) and extracted with ethyl acetate (3 \times 60 mL). The combined ethyl acetate portion was washed with $H_2O~(2~\times~75~mL)$ and saturated NaCl (2×75 mL) and dried (Na₂SO₄). Removal of the solvent under reduced pressure afforded a residue that was dissolved in anhydrous Et₂O. Oxalic acid (1.1 equiv) was added, and the precipitate was collected, recrystallized from absolute EtOH, and dried to afford 0.9 g (67%) of 12 as a white solid; mp 176–178 °C. ¹H NMR (DMSO- d_6): δ 7.1–8.4 (m, 15H, aromatic); 5.5 (s, 1H, CH-O); 4.5 (s, 2H, ArCH₂-); 3.1-3.4 (m, 4H); 2.5-2.9 (m, 5H); 1.1-2.0 (m, 5H). Anal. (C₃₁H₃₁F₂- $NO \cdot C_2 H_2 O_4$): C, H, N.

Acknowledgment. We (LMC, NIDDK) thank the National Institute on Drug Abuse, NIH, for partial support of this work.

References

- (1) (a) Redda, K. K.; Walker, C. A.; Barnett, G. Cocaine, Marijuana, Designer Drugs: Chemistry, Pharmacology and Behavior, CRC Press: Boca Raton, FL, 1990; pp 1-5. (b) Benowitz, N. L. Clinical Pharmacology and Toxicology of Cocaine. Pharmacol. Toxicol. **1993**, *72*, 3–12.
- Das, G. Cocaine Abuse in North America: A Milestone in History. J. Clin. Pharmacol. **1993**, 33, 296–310. (2)
- Musto, D. F. Opium, Cocaine, and Marihuana in American History. *Sci. Am.* **1991**, *265*, 40–47. (3)
- (4)Warner, E. A. Cocaine Abuse. Ann. Intern. Med. 1993, 119, 226-235
- Tims, F. M.; Leukfeld, C. G. Treatment of Cocaine Abusers: (5)Issues and Perspectives. In Cocaine Treatment: Research and Clinical Perspectives; Tims, F. M., Leukfeld, C. G., Eds.; U. S. Department of Health and Human Services: Washington, DC, 1993; pp 1–14.
- White, P. T. Coca An Ancient Herb Turns Deadly. *Natl. Geographic* **1989**, *175*, 3–47. McCoy, C. B.; Inciardi, J. A. *Sex, Drugs and the Continuing* (6)
- (7)Spread of AIDS; Roxbury Publishing Co.; Los Angeles, CA, 1995. (b) Hser, Y. I.; Chih-Ping, C.; Hoffman, V.; Anglin, M. D. Cocaine Use and High Risk Sexual Behavior Among STD Clinic Patients. *Sex. Transm. Dis.* **1999**, *26*, 82–86. (c) McCoy, C. B.; Metsch, L. R.; Inciardi, J. A.; Anwyl, R. S.; Wingerd, J.; Bletzer, K. Sex, Drugs, and the Spread of HIV/AIDS in Belle Glade, Florida. Med. Anthrop. Quart. **1996**, 10, 83–93.
- (8)Mitscher, L. A.; Baker, W. Tuberculosis: A Search for Novel Therapy Starting with Natural Products. Med. Res. Rev. 1998, *18*, 363–374.
- Fischman, M. W.; Schuster, C. R. Cocaine Self-Administration (9)in Humans. Fed. Proc. 1988, 41, 241-246.
- (10) Gorelick, D.A. Pharmacologic Therapies for Cocaine and Other Stimulant Addiction. In Principles of Addiction Medicine; Graham, A. W., Schultz, T. K., Eds.; American Society of Addiction Medicine: Chevy Chase, MD, 1997.
- (11) Grabowski, J.; Rhoades, H.; Schmitz, J.; Stotts, A.; Daruzska, L. A.; Creson, D.; Moeller, F. G. Dextroamphetamine for Cocainedependence Treatment: A Double-blind Randomized Clinical Trial. J. Clin. Psychopharmacol. 2001, 21, 522-526.
- (12) Johanson, C. E.; Fischman, M. W. The Pharmacology of Cocaine Related to its Abuse. *Pharmacol. Rev.* **1989**, *41*, 3–52.
- (13)
- Koob, G. F.; Bloom, F. E. *Science* **1988**, *242*, 715–723. Ritz, M. C.; Lamb, R. J.; Goldberg, S. R.; Kuhar, M. J. Cocaine Receptors on Dopamine Transporters are Related to Self-Administration of Cocaine. Science 1987, 237, 1219–1223.
- Bergman, J.; Madras, B. K.; Johnson, S. E.; Spealman, R. D. Effects of Cocaine and Related Drugs in Nonhuman Primates. (15)3. Self-Administration by Squirrel Monkeys. J. Pharmacol. Exp. Ther. **1989**, 251, 150–155.
- (16) Giros, B.; Jaber, M.; Jones, S. R.; Wightman, R. M.; Caron, M. G. Hyperlocomotion and Indifference to Cocaine and Amphetamine in Mice Lacking the Dopamine Transporter. *Nature* **1996**, *379*, 606–612.
- (17) Rothman, R. B.; Mele, A.; Reid, A. A.; Akunne, H. C.; Greig, N.; Thurkauf, A.; de Costa, B. R.; Rice, K. C.; Pert, A. GBR 12909 Antagonizes the Ability of Cocaine to Elevate Extracellular Levels of Dopamine. Pharmacol. Biochem. Behav. 1991, 40, 387-397
- (18)Van der Zee, P.; Koger, H. S.; Goojtes, J.; Hespe, W. Aryl-1,4-Dialk(en)ylpiperazines as Selective and Very Potent Inhibitors

of Dopamine Uptake. Eur. J. Med. Chem. 1980, 15, 363-370.

- (19) Andersen, P. H. The Dopamine Uptake Inhibitor GBR 12909: Selectivity and Molecular Mechanism of Action. *Eur. J. Phar*macol. 1989, 166, 493-504.
- Glowa, J. R.; Wojnicki, F. H. E.; Matecka, D.; Rice, K. C.; (20)Rothman, R. B. Effects of Dopamine Reuptake Inhibitors on Food- and Cocaine-Maintained Responding: II. Comparison with Other Drugs and Repeated Administrations. *Exp. Clin. Psy-*chopharmacol. **1995**, *3*, 232–239.
- (21) Glowa, J. R.; Fantegrossi, W. E.; Lewis, D. B.; Matecka, D.; Rice, K. C.; Rothman, R. B. Sustained Decrease in Cocaine-Maintained Responding in Rhesus Monkeys with 1-[2-[Bis(4-fluorophenyl)methoxy]ethyl]-4-(3-hydroxy-3-phenylpropyl)piperazinyl Decanoate, a Long-Acting Ester Derivative of GBR 12909. *I. Med. Chem.* **1996**, *39*, 4689–4691.
- (22) Matecka, D.; Lewis, D. B.; Rothman, R. B.; Dersch, C. M.; Wojnicki, F. H. E.; Glowa, J. R.; DeVries, A. C.; Pert, A.; Rice, K. C. Heteroaromatic Analogues of 1-[2-(Diphenylmethoxy)ethyl]- and 1-[2-[Bis(4-fluorophenyl)methoxy]ethyl]-4-(3-phenylpropyl)piperazines (GBR 12935 and GBR 12909) as High-Affinity Dopamine Reuptake Inhibitors J. Med. Chem. 1997, 40, 705 716.
- Lewis, D. B.; Matecka, D.; Zhang, Y.; Hsin, L. W.; Dersch, C. M.; Stafford, D.; Glowa, J. R.; Rothman, R. B.; Rice, K. C. (23)Oxygenated Analogues of 1-[2-(Diphenyl)methoxy]ethyl- and 1-[2-[Bis(4-fluorophenyl)methoxy]ethyl-4-(3-phenylpropyl)piperazines (GBR 12935 and GBR 12909) as Potential Extended Action Cocaine-Abuse Therapeutic Agents. *J. Med. Chem.* **1999**, *42*, 5029–5042. (b) Rothman, R. B.; Lewis, B.; Dersch, C. M.; Xu, H.; Radesca, L.; de Costa, B. R.; Rice, K. C.; Kilburn, R. B.; Akunne, H. C.; Pert, A. Identification of a GBR 12935 Homolog, LR1111, Which is Over 4, 000-Fold Selective for the Dopamine Transporter, Relative to Serotonin and Norepinephrine Trans-
- (24) Zhang, Y.; Rothman, R. B.; Dersch, C. M.; de Costa, B. R.; Jacobson, A. E.; Rice, K. C. Synthesis and Transporter Binding Properties of Bridged Piperazine Analogues of 1-{2-[Bis(4-fluorophenyl)methoxy]ethyl}-4-(3-phenylpropyl)piperazine (GBR 12909). J. Med. Chem. 2000, 43, 4840-4849.
- Zhang, Y.; Joseph, D. B.; Bowen, W. D.; Flippen-Anderson, J. (25)L.; Dersch, C. M.; Rothman, R. B.; Jacobson, A. E.; Rice, K. C. Synthesis and Biological Evaluation of Tropane-like 1-{2-[Bis-(4-fluorophenyl)methoxy]ethyl}-4-(3-phenylpropyl)piperazine (GBR 12909) Analogues. J. Med. Chem. **2001**, 44, 3937–3945.
- (26) Hsin, L. W.; Dersch, C. M.; Stafford, D.; Glowa, J. R.; Rothman, R. B.; Jacobson, A. E.; Rice, K. C. The Development of a Long-Acting Dopamine Transporter Ligands as Potential Cocaine-Abuse Therapeutic Agents: Chiral Hydroxy-Containing Derivatives of 1-[2-[Bis(4-fluorophenyl)methoxy]ethyl-4-(3-phenylpropyl)piperazine and 1-[2-(Diphenyl)methoxy]ethyl-4-(3-phenylpropyl)piperazine (GBR 12909 and GBR 12935). J. Med. Chem. 2002, 45, 1321-1329
- Dutta, A. K.; Meltzer, P. C.; Madras, B. K. Positional Importance (27)of the Nitrogen Atom in Novel Piperidine Analogues of GBR 12909: Affinity and Selectivity for the Dopamine Transporter. Med. Chem. Res. 1993, 3, 209-222.
- (28) Dutta, A. K.; Xu, C.; Reith, M. E. A. Tolerance in the Replacement of the Benzhydrylic O Atom in 4-[2-Diphenylmethoxy)ethyl]-1-benzylpiperidine Derivatives by an N Atom: Development of New-Generation Potent and Selective N-Analogue Molecules for the Dopamine Transporter. J. Med. Chem. 1998, 41, 3293-3297.
- (29) Dutta, A. K.; Fei, X. S.; Beardsley, P. M.; Newman, J. L.; Reith, M. E. A. Structure–Activity Relationship Studies of 4-[2-Diphenylmethoxylethyl]-1-benzylpiperidine Derivatives and Their N-Analogues: Evaluation of Behavioral Activity of O- and N-Analogues and Their Binding to Monoamine Transporters. J. *Med. Chem.* **2001**, *44*, 937–948. (30) Lygo, B.; Crosby, J.; Lowdon, T.; Wainwright, P. G. Asymmetric
- Approaches to 2-Hydroxymethylquinuclidine Derivatives. Tetrahedron 1999, 55, 2795–2810.
- (31) Goldstein, S. W.; McDermott, R. E.; Makowski, M. R.; Eller, C. α-Azido Acids in Heterocyclic Synthesis. Tetrahedron Lett. 1991, 32, 5493-5496.
- (32) Dutta, A. K.; Coffey, L. L.; Reith, M. E. A. Potent and Selective Ligands for the Dopamine Transporter (DAT): Structure Activity Relationships of Novel 4-[2-(Diphenylmethoxy)ethyl] 1-(3-phenylpropyl)piperidine Analogues. J. Med. Chem. 1998, 41, 669-705
- (33) All of the new compounds were found to be within ± 0.4 of the theoretical values for C, H, and N. ¹H NMR (300 MHz, DMSOd₆) was in agreement with assigned structures.
- (34)Uncorrected melting points of oxalate salts: 4, mp 158-160 °C; 5, mp 146–148 °C; 6, mp 148–149 °C; 7, mp 150–152 °C; 8, mp 134–136 °C; 9, mp 156–159 °C; 10, mp 155–159 °C; 11, mp 180–183 °C; 12, mp 176–178 °C; 13, mp 161–162 °C.

JM020264R